

भारतीय विमानपत्तन प्राधिकरण AIRPORTS AUTHORITY OF INDIA ('A' Miniratna Category-1 Public Sector Enterprise) REGIONAL HEADQUARTERS (NR), NATS BUILDING, T-2 ROAD, IGI AIRPORT, NEW DELHI-110 037

ADVT. NO. 01/2023/APPRENTICE/GRADUATE/DIPLOMA/ITI/NR

Notification for Engagement of Graduate/Diploma Apprentices (under Apprentices Act, 1961) for year 2023-24 in Airports Authority of India, Northern Region

Airports Authority of India (AAI) (Schedule – 'A' Miniratna Category-1 Public Sector Enterprise) was constituted by an Act of Parliament and came into being on 1st April, 1995 by merging erstwhile National Airports Authority and International Airports Authority of India. The merger brought into existence a single organization entrusted with the responsibility of creating, upgrading, maintaining and managing civil aviation infrastructure both on the ground and air space in the country.

Airports Authority of India, Regional Headquarter (Northern Region) is inviting applications from the eligible candidates who are domiciles of **Chandigarh**, **Delhi**, **Haryana**, **Himachal Pradesh**, **Jammu & Kashmir**, **Ladakh**, **Madhya Pradesh**, **Punjab**, **Rajasthan**, **Uttar Pradesh**, **Uttarakhand** for an Apprenticeship Training Program of one year in various airports in Northern Region for the year 2023-24. During the period of Apprenticeship Training, the candidates are governed by Apprentices Act, 1961 (as amended in 1973 and till date) and commensurate policies/rules of the organization.

A. Details of posts and qualifications (No. of posts are tentative that can be reduced/increased):

S.	Field of	No. of	Duration	Monthly Stipend	Locations/Airports
No.	Specialization/Discipline	seats	of		of Apprenticeship
			Training		Training at Northern
					Region Airports.
1.	Civil (Graduate)	06	1 year	1. Graduate (Degree)	Adampur, Agra,
2.	Civil (Diploma)	26	1 year	Apprentices-	Aligarh, Amritsar,
3.	Electrical (Diploma)	25	1 year	Rs.15000/-	Ayodhya, Azamgarh,
4.	Electronics (Graduate)	06	1 year		Bareilly, Bhatinda,
5.	Electronics (Diploma)	23	1 year	2. Technical	Bikaner, CATC,
6.	Computer Science/	01	1 year	(Diploma)	Chandigarh,
	Information Technology			Apprentices-	Chitrakoot,
	(Graduate)			Rs. 12000/-	Dehradun,
8.	Computer Science/	06	1 year		Farukkhabad,
	Information Technology		,	3. Trade Apprentices	Fursatganj,
	(Diploma)			Rs. 9000/-	Gorakhpur, Gwalior,
9.	Aeronautical (Graduate)	02	1 year		Hindon, Hissar,
10.	Aeronautics (Diploma)	04	1 year		Jaipur, Jaisalmer,
11.	Architecture(Graduate)	03	1 year		Jammu, Jodhpur,

12.	Mechanical/ Automobile (Diploma)	05	1 year	Kangra, Kanpur, Khajuraho,
13.	Computer Operator Programming Assistant (Trade/ITI)	70	1 year	Kishangarh, Kullu, Kushinagar, Leh, Lucknow, Ludhiana,
14.	Mathematics/Statistics (Graduate)	01	1 year	Muirpur, Moradabad, Pathankot,
15.	Mathematics/Statistics (Diploma)	01	1 year	Pithoragarh, Prayagaraj,
16.	Data Analysis (Graduate)	03	1 year	Shravasti, Shimla,
17.	Steno (ITI)	03	1 year	Srinagar, Udaipur, Varanasi, etc and various offices in New Delhi.

<u>Last date of application:</u> **03.12.2023** (please read the general instructions carefully before applying)

B. Educational Qualification:

- 1. Graduate/Diploma: Candidates should possess full time (regular) four years degree or three years (regular) diploma in Engineering in any of the above mentioned streams, recognized by AICTE, GOI.
- 2. ITI Trade: candidates should possess ITI/NCVT certificate of the above mentioned trades from institutions recognized by AICTE, GOI.

C. Conditions:

- 1. Apprentices shall have to undergo Apprenticeship training at notified Airports/Establishments. The allocated airport/station/unit will be final; no change in place of training will be entertained.
- 2. As per the provisions of the Apprentices Act, 1961 as amended from time to time, candidates who have already completed their apprenticeship or terminated their apprenticeship midway or are pursuing in other organizations or in AAI with the same qualification level, shall not be eligible for engagement as apprentice.
- 3. As per the Apprentices Act, 1961, candidates who had apprenticeship training/job experience for a period of 1 year or more after the attainment of essential qualifications, shall not be eligible for engagement as apprentice.

D. Eligibility Criteria:

- 1. Only Indian Nationals from the Northern Region are eligible.
- 2. Candidates passed degree/diploma in 2019 or after 2019 are eligible.
- 3. Age limit: Minimum age is 18 years and Maximum age is 26 years as on 31.10.2023. (Relaxation in upper age limit for categories like SC/ST/OBC/PWBD etc. as per Govt. of India guidelines is applicable)

E. Mode of Selection:

1. Provisional selection of the candidates would be based on percentage (%) of marks in the qualifying examination.

- 2. The candidature of the applicant would be provisional. The shortlisted candidates will be called for Interview/Document verification through their registered email IDs only.
- 3. The final selection will be based on Interview/verification of certificates and submission of Medical Fitness Certificate at the time of joining.
- 4. The selected candidates will be posted preferably at the given locations in Northern Region based on their registration location (in portal).

F. General Instructions:

- 1. Last date of application is **03.12.2023**.
- 2. The interested candidates are required to apply through BOAT's/RDAT's web portal www.nats.education.gov.in (for graduate/diploma apprentices) and www.apprenticeshipindia.org (for ITI Trade) by finding establishment Airports Authority of India –RHQ NR, New Delhi (NDLSWC000002(BOAT)/ E05200700101(NAPS)) and click on the apply button in the next page. After successful application, the message "Successfully applied for the training position. Based on availability, you will be contacted by the establishment" will appear. (Student manual is attached below for ready reference)
- 3. Candidates should register themselves with the concerned portal (NATS/NAPS) prior to applying for apprenticeship training in AAI without fail (Annexure I, II, III & IV). Applications received online through NATS/NAPS portal will only be considered. Correspondence/Communication in any other manner will not be entertained.
- 4. No TA/DA will be provided.
- 5. The number of candidates to be engaged is indicative and may undergo changes without any further notification.
- 6. During the period of apprenticeship, candidates will be governed by the Apprentices Act, 1961 (as amended in 1973 and till date) and the policies/rules of the organization.
- 7. Reservation for SC/ST, OBC and EWS as applicable will be followed, however, in case of non-availability of candidates in reserved category it will be filled from other reserved categories/general categories.
- 8. Airports Authority of India has no obligation to give regular employment to Apprentices. They shall have no right to claim regular employment from AAI on the basis of this apprenticeship at any point of time. This training program shall not create any liability on AAI for providing any job to the Apprentice. AAI management does not take any responsibility for any sort of employment/placement.
- 9. The decision of Management will be final and binding on all candidates on all matters relating to eligibility, acceptance or rejection of the applications, mode of selection, cancellation of the selection process either in part or full, etc. No correspondence will be entertained in this regard. Filling up of the seats is solely at the discretion of the management based on suitability of candidates and no claim will entertained, if some of these seats are not filled due to unsuitability/insufficient number of candidates.
- 10. AAI Management does not take any responsibility to reply to the candidate/organization for non-selection /non-issuance of call letter.
- 11. It shall be the sole responsibility of the candidates to get their profile verified from the respective regional Board.
- 12. Candidates applying for more than one discipline will not be considered and their application will be rejected.

- 13. No Application Fee is being charged.
- 14. The candidature of the applicant would be provisional, subject to verification of all certificates and submission of certificate of Medical Fitness (to be obtained only from a Government Medical officer/Medical Officer of a Government Undertaking) at the time of joining.
- 15. At any stage of selection process, if it is found that the candidate has furnished false or incorrect information, then the candidature/engagement of the candidate is liable to be cancelled.
- 16. For BOAT Portal www.nats.education.gov.in related queries please email or reach out to Northern Region Students, Email: studentquery@boatnr.org, admin@boatnr.org, info@boatnr.org, Phone 0512-2584056/2584057/2580349.
- 17. For NAPS portal, candidates may contact via e-mail apprenticeship@nsdcindia.org or log on to www.apprenticeshipindia.org.
- 18. In case of any dispute, **English version** of notice and communication will be treated as valid.

NATIONAL APPRENTICESHIP TRAINING SCHEME (NATS) 2.0 PORTAL

Portal Functionalities Walkthrough - Students Manual



Contents

Overview	2
Modules & Functionality	
1. Student Registration	
2. Student Profile	
3.Contract management by Student	15
3.1 Contract Accepted and downloaded	
4. Student Profile LOCKED	
Contact Us.	19

Overview

National Apprenticeship Training Scheme is one of the flagship programmes of Government of India for Skilling Indian Youth in Trade disciplines. The National Apprenticeship Training Scheme under the provisions of the Apprentices Act, 1961 amended in 1973; offers Graduate, Diploma students and Vocational certificate holders; a practical, hands-on On-the-Job-Training (OJT) based skilling opportunities with duration ranging from 6 months to 1 year.

Modules & Functionality

Students play the critical role in NATS 2.0 Portal of posting apprenticeship advertisements aligned to their manpower requirements. The following modules pertain to the apprenticeship related activities a student is responsible for:

Step 1: Registration **Step 2:** Profile filling

Step 3: Apply for apprenticeship available

Step 4: Application Management

Step 5: Contract creationStep 6: Profile Lock

Step 7: Record of progress

Step 8: Download COP, after successful completion of apprenticeship program.

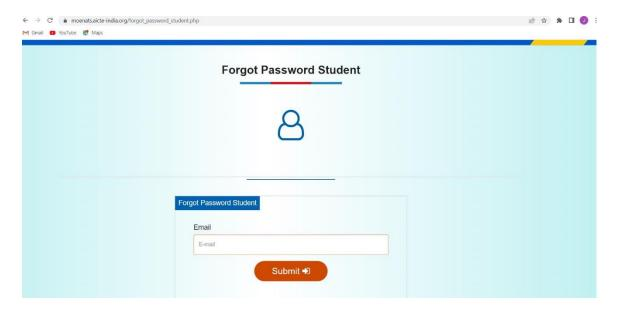
Step 9: Employment Opportunities

Below is each of these modules elaborated along with screenshots.

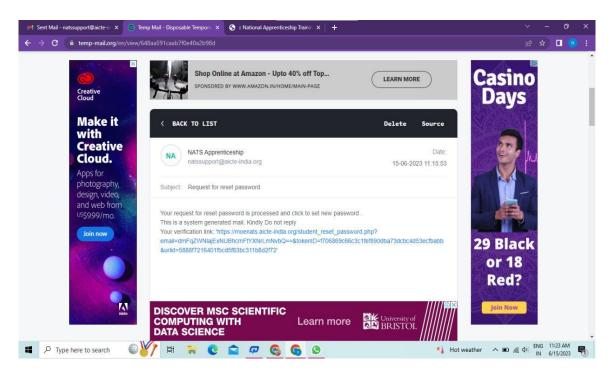
Resetting password (upgraded portal)

Step 1: Click on the below link,

https://moenats.aicte-india.org/forgot password student.php

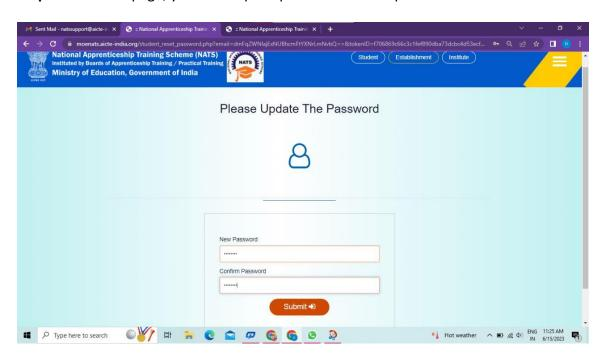


Step 2: Enter your email, a password reset email will be received to the email.

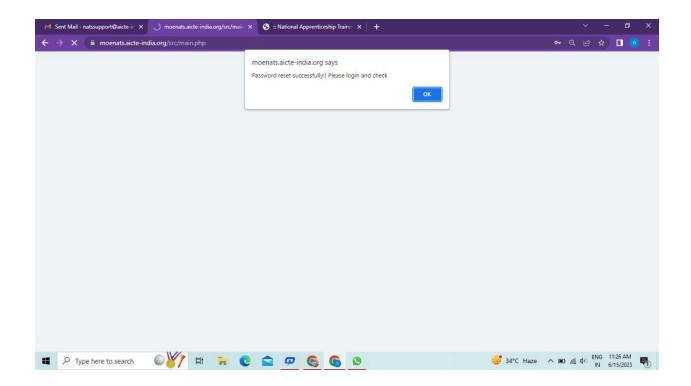


Step 3: Open the email and click on the link, and it will be redirected to the password reset page.

Step 4: From this page, you will be prompted to enter the password two times for confirmation.



Step 5: A success pop-up will appear on screen & the password is shared over your email in return.



Step 6: To Login Visit https://moenats.aicte-india.org/student_login.php , enter your login credentials to login as student.

1. Student Registration

Students are expected to register on the NATS 2.0 Portal with their preliminary details before they are enrolled in apprenticeship.

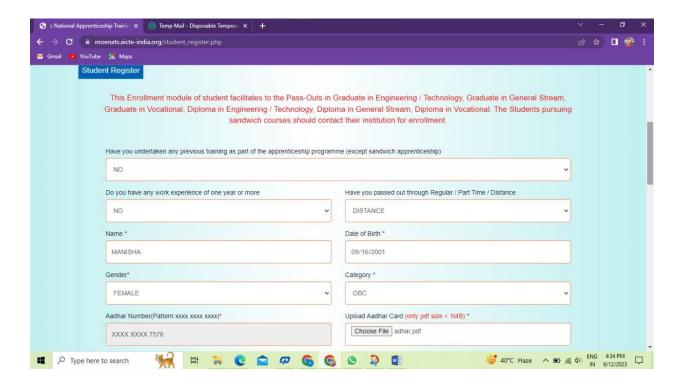
Student registration url: https://moenats.aicte-india.org/student_register.php.

Following the above details, student is asked to fill the below details,

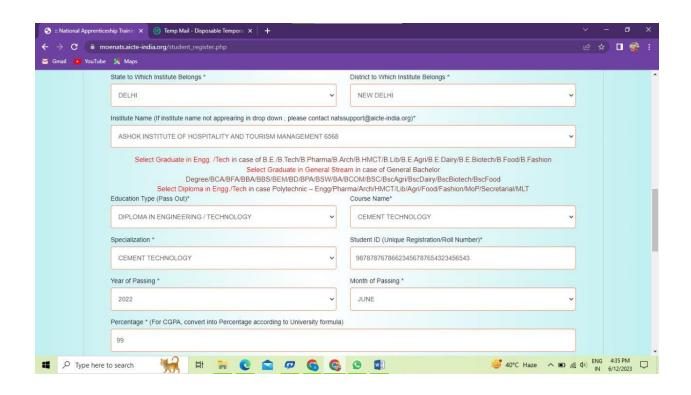
- Basic details Name, Father/Mother's name, Aadhar no.
- Educational details Course/Institute details
- Communication information- Address, Mobile no
- Training preference Preferred field/location for apprenticeship
- Bank details

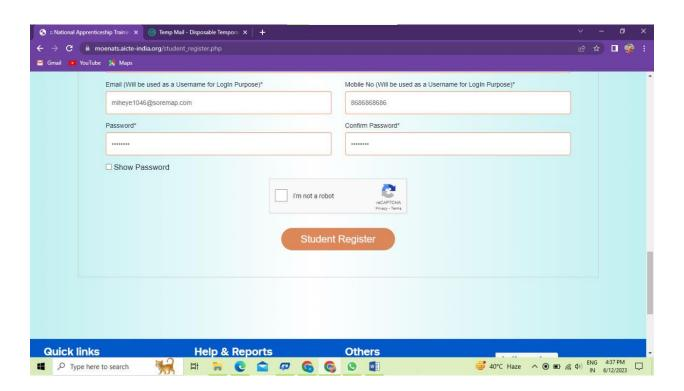
Below are the student registration form screenshots.

Registration form for Students



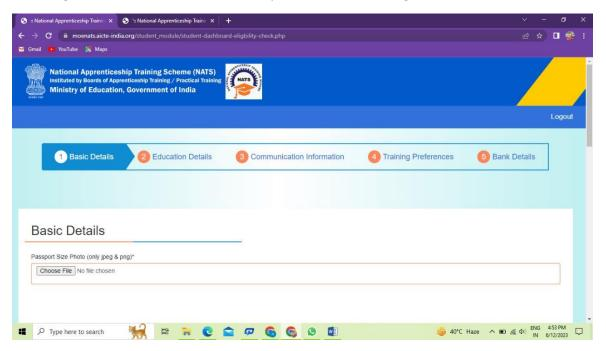
Registration form for Students (cont.)



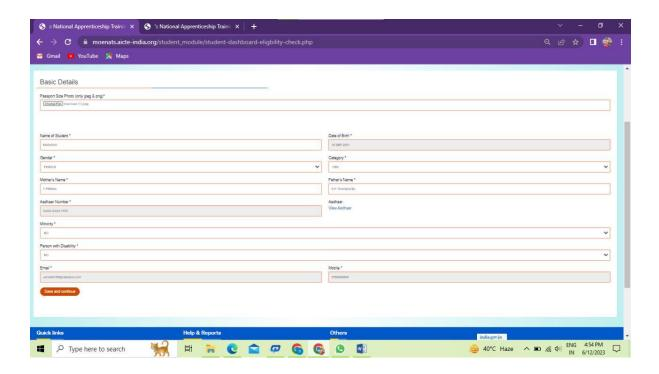


2. Student Profile

Following are the basic details to be filled by student at time of registration:

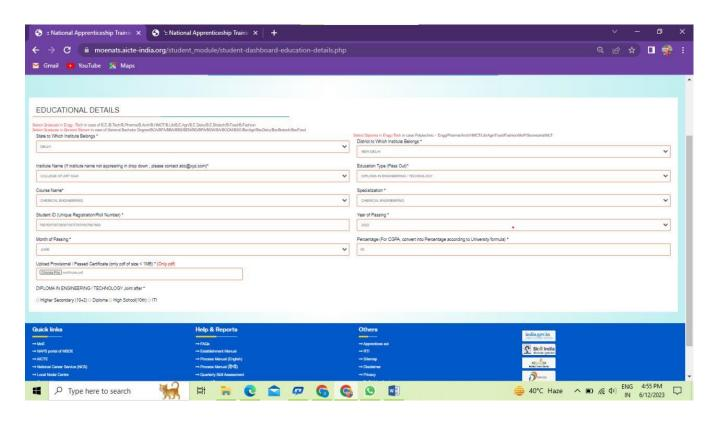


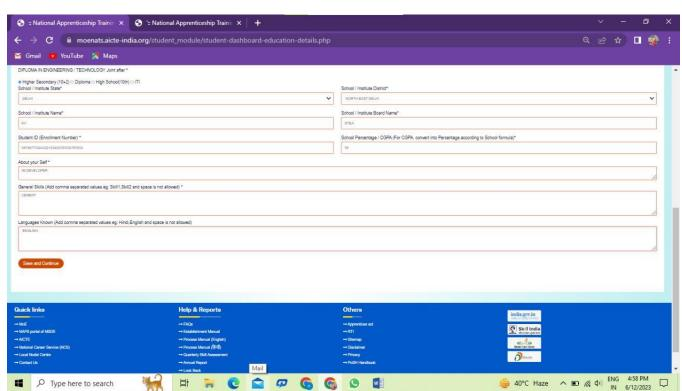
The first step basic details – show the details filled in the before filled registration form. The student shall continue to fill their profile.



STEP 2: Education details:

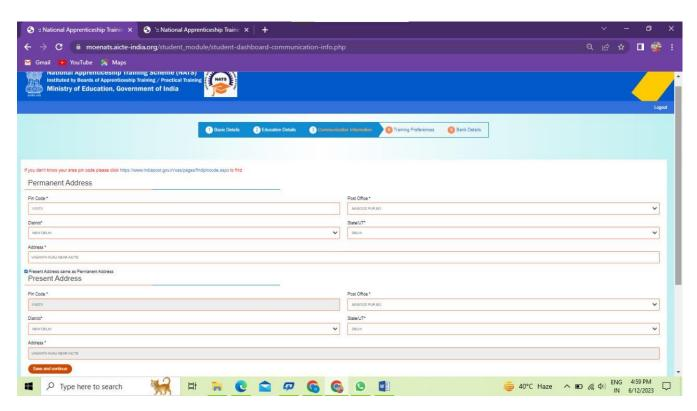
Students need to provide education details like course/college details . The forms would appear in the below format:





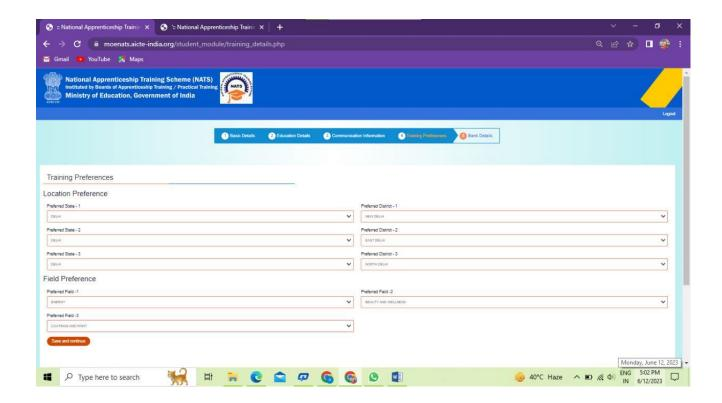
STEP 3: Communication Information

In this address details/mobile details of the student is asked.



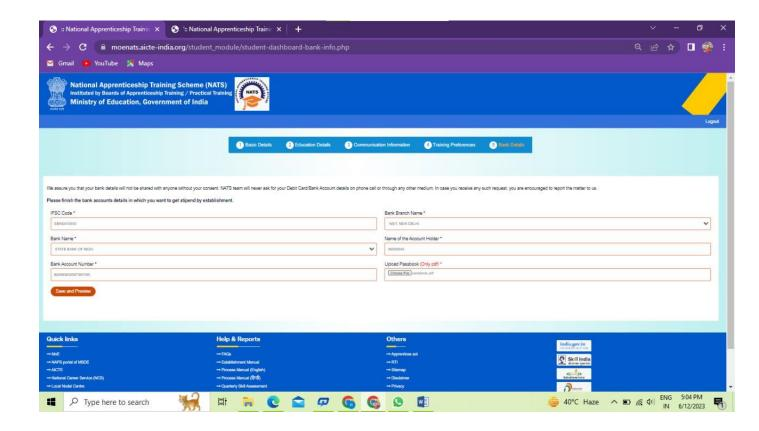
STEP 4: Training preferences

Further, the student needs to update the training preferences such as field and location of apprenticeship.



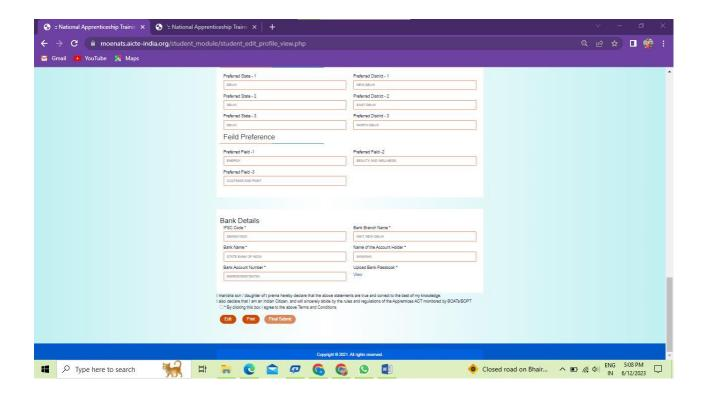
STEP 5: Bank details

The students are asked to fill the bank account details, for stipend receiving.



STEP 6: Profile view and final submit

Scroll down to the end of the page, cross-check the details and click on "SUBMIT" button.



3.Contract management by Student

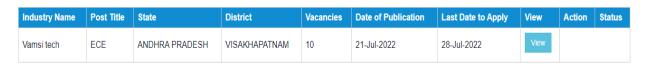
Apprenticeship advertisement on student dashboard

Advertisements show on dashboard in listing way, they can apply to their suitable apprenticeship by viewing the details like,

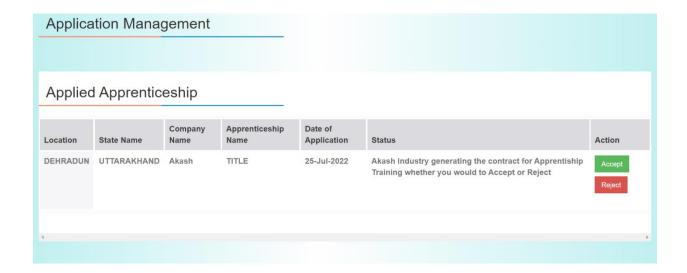
- 1. Apprenticeship title, description, duration, location, skills required, qualification required to apply.
- 2. After applying, they can check for application status from the application management

Student dashboard with apprenticeship advertisement

Apply against Skills vacancies



Student has to accept the contract request from establishment firstly, in order to send request to BOAT for final confirmation.



On acceptance, Contract request sent to BOAT for approval

Apply against Skills vacancies

Industry Name	Post Title	State	District	Vacancies	Date of Publication	Last Date to Apply	View	Action	Status
Akash	TITLE	UTTARAKHAND	DEHRADUN	13	23-Jul-2022	23-Jul-2022	View	Applied	Contract Sent For Approval of Boat
4)

3.1 Contract Accepted and downloaded

Contract management by student

After the establishment contract initiation, student has to accept the contract request from establishment firstly, in order to send request to BOAT for final confirmation.

Contract is download by student & engaged into apprenticeship program

BOARD OF PRACTICAL TRAINING (EASTERN REGION)

(An Autonomous Body Under Ministry of Human Resource Development, Department of Higher Education, Government of India)



Block- EA, Sector- I , Salt Lake City, Opp to Labony Estate , Kolkata - 700064

Phone No: 033 - 23370750 / 23370751 Fax No: 033-2321 6814 Email: info@bopter.gov.in

Website: http://www.mhrdnats.gov.in/



APPRENTICESHIP CONTRACT REGISTRATION FORM

BITTU KUMAR	М	2003-01-16	19		
Father / Mother Name	Enrollment Number	Caste	PWD		
AJAY MANDAL	1171818025	OBC	N		
Address for Communication	on Mobile Number	Email Address		Age 19	
Barhiya SO, WARD NO 17,BARHIYA,LAKHISARA UTTARAKHAND,811302	6206925676 I,LAKHISARAI	bittu16012003@	g <u>mail.com</u>	25	
0117410414174115,011002	Father / Mother Name	Enrollment Nur	mber	Caste	
	AJAY MANDAL	1171818025		OBC	
PWD					

EDUCATIONAL QUALIFICATION

Name of the Institution / College /University GOVT. POLYTECHNIC	Univ. Regn. Number / DOTE / Month & Year of passing DTE Regn. Number / +2 Regn October, 2021 1-512869913	Educational Qualification COMPUTER SCIENCE AND ENGINEERING - COMPUTER SCIENCE AND ENGINEERING
-----------------------------------------------------------------------	-----------------------------------------------------------------------------------------------------------------	-----------------------------------------------------------------------------------------------

TRAINING DETAILS

Training start date 12-07-2022	Period of Training Months	Stipend Rs. per month 8000	
The apprentice would be	oe undergoing training unde	r section 22 (1)	

NAME AND ADDRESS OF THE EMPLOYER

Akash - Doranda, Ranchi RANCHI, JHARKHAND - 834002	
----------------------------------------------------	--

4. Student Profile LOCKED

- 1. Once a student contract is created, there profile is locked as they can't apply for any more apprenticeships.
- 2. If they need any change in profile they need to request BOAT for it.

So, If the student is selected through SEC 22(A), the student is taken as employee into same Establishment after apprenticeship program is finished.

If its SEC 22(B), student can apply to jobs available after the apprenticeship program ends.



Contact Us

Email: natssupport_student@aicte-india.org

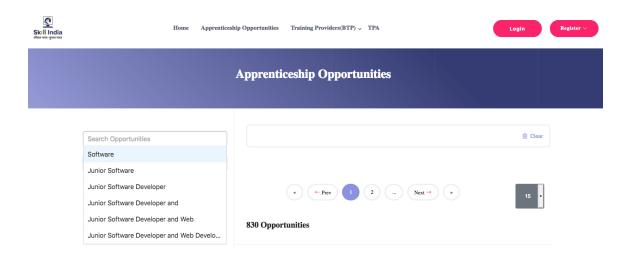
Landline: 011-29581332

Candidate Instruction Manual

THE APPRENTICESHIP PORTAL

The Apprenticeship Portal is a website of the Central Government for exchange of information on Apprenticeship. The public view gives you access to information on Apprenticeship Opportunities Posted by Companies, Registered Candidates, and Apprenticeship Guidelines.

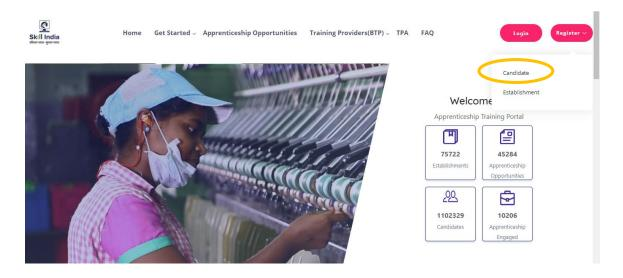
The Candidates can access to information such as available Apprenticeship Opportunities basis the Search Parameters like State, District, Sector and Trade, Organization and so on. To apply against available apprenticeship opportunities, it is mandatory for you register on the portal. The steps for registration are as follows:



Note: The fields marked in * are mandatory.

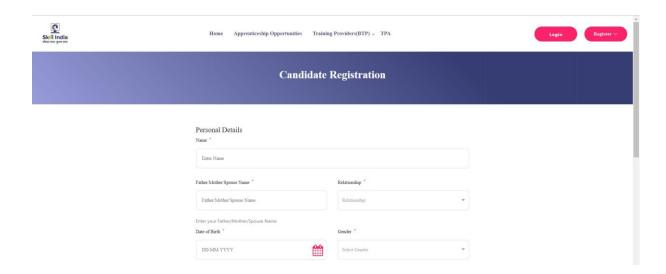
Candidate Registration

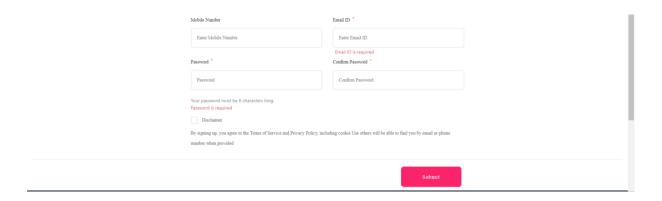
Click on the "Register" button the top toolbar and select the option Candidate.



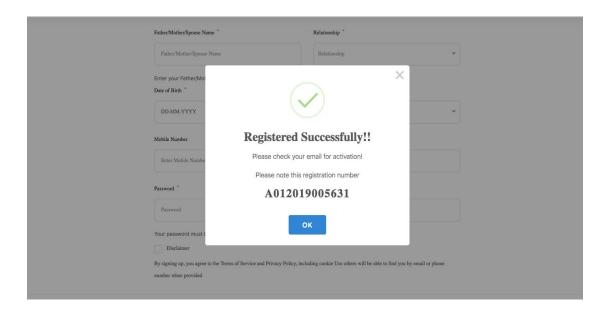
A **Short Registration Form** will open (as shown below). You would be required to fill your Basic, Family and Contact details and click continue.

Note: Please enter a valid email ID as the activation link will be send through a mail to that ID. Also, remember the password and you will use it to login to your account on the Apprenticeship Portal.





A dialog Box with the **Registration number** will notify your account creation after which you will receive an activation Email on the registered Email Address.




On the Email, click the 'Activate' button (as shown in the image below)

Apprenticeship Portal

Dear ananya,

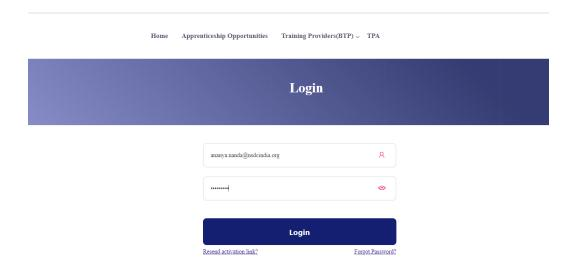
/LLtqmuVvCX7se3ppN8hFzw5upmNT6S



Login

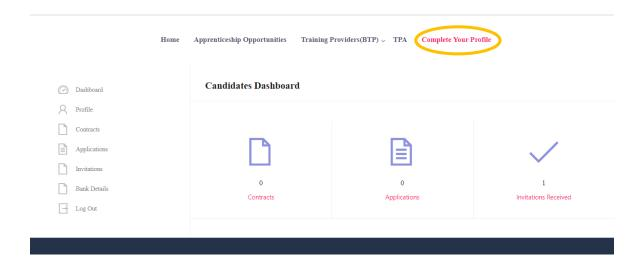
Once you click on the Activate Button, the screen will automatically **redirect you to the Log-In page** (see below) where you type your registered **Email ID/Registration Number**

and Password (the email ID and Password are the same you mentioned during registration) to login.

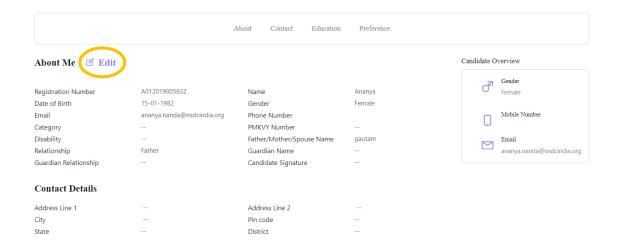


Profile Completion

Once Logged In, you will have to click on the button 'Complete Your Profile' (encircled below). You will not be able to apply to any Apprenticeship Opportunity without completing your profile.



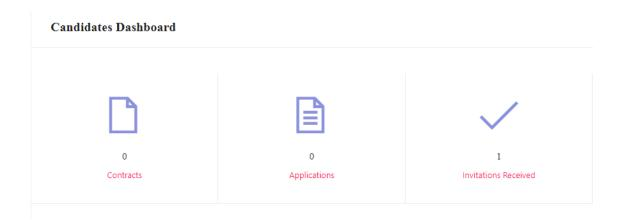
Start by clicking the 'Edit' button (encircled below) to add your "About Me" and Contact Details.



On clicking the 'Edit' button, the following screen will emerge. The **fields marked in '*'** are mandatory.

 $Home \qquad Apprentices hip \ Opportunities \qquad Training \ Providers (BTP) \lor \quad TPA \qquad \textbf{Complete Your Profile}$ **Basic Details** < back to profile Email Mobile Number ananya.nanda@nsdcindia.org Enter Number Gender Has Disability Yes No Female Date Of Birth Date Of Birth Document * 15/01/1982 Choose file No file chosen Please upload only (jpeg, jpg, png, pdf) files Maximum 4MB only allowed Father/Mother/Spouse Name Relationship * gautam Id Proof Type * Document Proof Select Proof type Choose file No file chosen

Understanding Candidate Dashboard

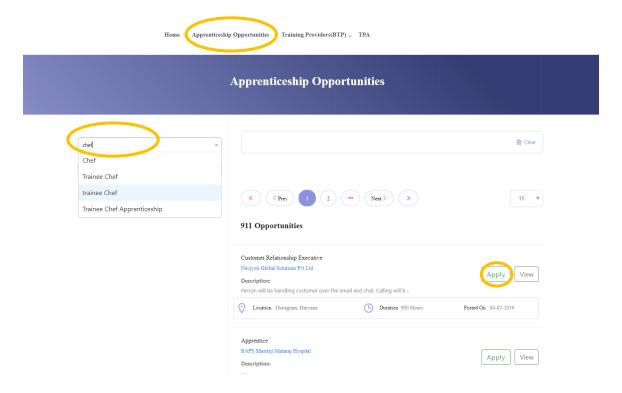


There are 3 items on your dashboard and they are explained below:

- 1. **Invitations Received** Some companies screen your profile and if they feel you're fit for the opportunity, they send out an invitation to you to apply to the opportunity. This section lists the number of invitations received by the candidate.
- 2. **Applications:** This section lists the number of Apprenticeship Opportunities you had applied to.
- 3. **Contracts:** This section will show the contract you have signed with the company. Multiple companies can send you contracts, however, you will only be able to accept one.

Apply to Opportunities

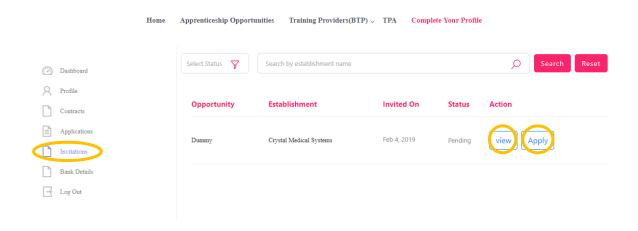
You can use the option "Apprenticeship Opportunities" on the top toolbar to view the opportunities. You can search by **keywords**, such as 'hospitality' or 'fitter', 'operator", "chef", "sewing machine" and so on in the 'Search Opportunities" section (encircled below)



Simply click on the 'Apply' button (encircled above) to apply to the opportunity of your choice.

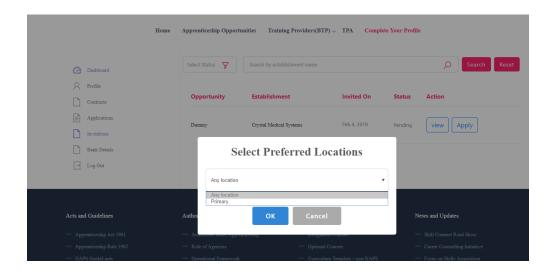
Invitations

Companies can view your profile and invite you to apply to an apprenticeship opportunity posted by them. You can view them by clicking the 'Invitations' option (encircled below) on the left menu.



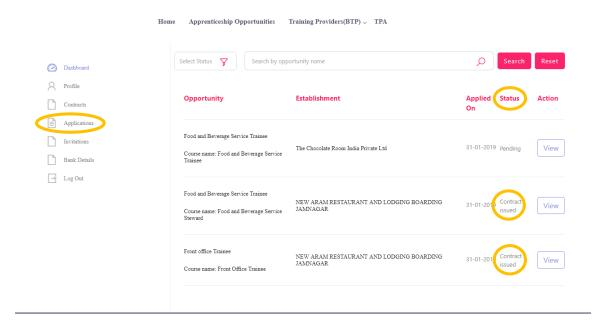
You can view the details of the opportunity by clicking on the 'View' button (encircled above). If the opportunity interests you, you can click on the 'Apply' button (encircled above) to apply to the opportunity.

On clicking 'Apply', you will be given the option to **choose the location** (in cases where the company has offered opportunity in several locations). The following box will appear and you can choose the location based on your preference.



Applications and Selection Process

You can view all your application on the tab 'Applications' (encircled below) on the left menu.

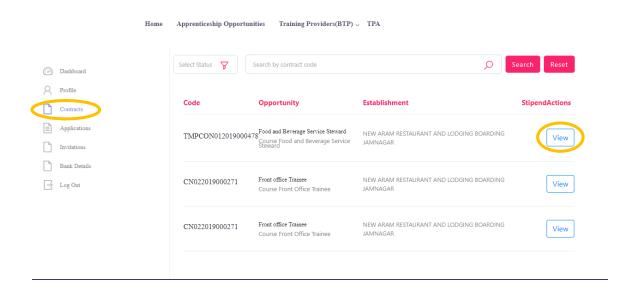


The page will show you a summary of all your applications.

After to an Opportunity, the company will review your profile and call invite you for an interview. If the company selects you, they will issue a 'Contract', and you will be able to see this in the 'Status' column above.

View and Accept Contract

If a company wants to make you an offer, they will send the contract to you. To view the list of contracts, click on the option 'Contracts' (encircled below) in the left menu



To view details of the contract, click on the option 'View' (encircled above).

You will be able to see all details of opportunity – Stipend details, working days, location and so on. If all the details are correct as per your knowledge, you can accept the contracts by selecting the option 'Sign' (encircled below). If for any reason, you don't plan to accept the opportunity, you can select the option 'Reject' and the contract will get deleted.

